## 1 Full title

- 2 Effects of virtual reality-based aerobic endurance training on the functional fitness of
- 3 healthy older adults: A systematic review
- 4

## 5 Short title

- 6 Aerobic endurance training through the use of virtual reality and functional fitness in
- 7 healthy older adults.
- 8

## 9 Authors

- Daniela Ramírez Restrepo,<sup>1,3\*</sup> Julialba Castellanos Ruiz,<sup>1¶</sup> Lina María Montealegre
   Mesa,<sup>1¶</sup> Carolina Márguez Narváez,<sup>2&</sup> Santiago Murillo Rendón<sup>2&</sup>
- 12
- Department of "Cuerpo Movimiento," Universidad Autónoma de Manizales,
   Caldas, Colombia.
- Department of "Ciencias Computacionales," Universidad Autónoma de
   Manizales, Caldas, Colombia.
- 17 3. Department of "Neuroaprendizaje," Universidad Autónoma de Manizales,
   18 Manizales, Caldas, Colombia.
- 19
- 20 \*Corresponding author
- 21 E-mail correspondence: <u>daniela.ramirezr@autonoma.edu.co</u>
- 22 ORCID ID:https://orcid.org/0000-0001-7391-9331
- 23
- 24
- <sup>25</sup> ¶ These authors contributed equally to this work.
- 26 & These authors also contributed equally to this work.
- 27
- 28

## 29 Abstract

30 **Objetive:** to analytically and systematically review and integrate the available 31 evidence of the effects of virtual reality-based aerobic endurance training on functional fitness of healthy older adults. Materials and Methods This systematic 32 review of randomized controlled trials was conducted through searches in Pubmed, 33 Science Direct, Scopus, PEDro, Web of Science, Lilacs, Scielo, Dialnet, and IEEE 34 Xplore between February and May 2021. The evaluation of bias and methodological 35 36 quality was performed following the parameters proposed by the Cochrane Manual of Systematic Reviews of Interventions and the PEDro Scale. Review Manager 37 38 Software (Version 5.4.1) served for a summary of bias. **Results:** Three clinical trials

were selected. None of the selected studies employed any exclusively aerobic 39 intervention with virtual reality; however, statistically significant findings for this type 40 of intervention were found in functional fitness such as aerobic endurance, upper 41 42 and lower limb strength, agility, and dynamic balance. Conclusions: aerobic endurance training through the use of virtual reality may provide positive effects on 43 the functional fitness of the healthy elderly. This has implications for clinical practice. 44 as it fosters the development of more beneficial, attractive, motivational, and quality 45 interventions, the prevention of common conditions, and the use of technological 46 tools by the elderly population. However, as for research implications, an increase 47 of knowledge on the effects of technologies in the elderly functional capacity, and an 48 implementation of scientific models or theories on physical activity and exercise are 49 recommended with the purpose of explaining the phenomena due to the use of 50 technologies within the processes of functional rehabilitation. 51

52

**Keywords:** Exercise, Virtual Reality, Physical Fitness, Aged, Elderly.

- 53 54
- 55

### 56 Introduction

57 The demographic and epidemiological transitions during the last decades have brought about a significant global increase in the number of people aged 60 years 58 59 and older.(1) While in 2000 the percentage of elderly population represented 10% of 60 the total population, it is estimated that by the year 2030 it will represent 16.6% of the total population and 22% by the year 2050.(2) A longer life expectancy makes 61 individuals, particularly the elderly, prone to bodily impairments, functional limitations 62 and restrictions in social participation. This is due to the fact that, in old age, there 63 may be a greater number of health, environmental, and socioeconomic risks, as a 64 result of a longer life trajectory.(3) Additionally, determinants such as unhealthy 65 lifestyles, along with the physiological changes during the aging process may 66 increase the probability of different health conditions that involve their physical 67 activity such as aerobic endurance.(4-6) 68

69

Aerobic endurance is a remarkable component of functional fitness throughout the 70 lifetime, as it allows for the independent performance of daily life, instrumental, and 71 social activities with a lower level of fatigue.(7) This physical activity tends to 72 73 decrease in older adults due to the cardiovascular and pulmonary diseases during 74 the aging process.(8,9) Therefore, reduced cardiac contractility, conduction velocity and baroreceptor sensitivity, decreased cardiac output and blood flow, valvular 75 insufficiency, increased arterial wall stiffness, decreased thoracic, alveolar and 76 pulmonary distensibility, loss of valvular and respiratory muscle strength, reduced 77

cilia and cough reflex, among others, can reduce pulse rate during exercise. 78 79 Additionally they can reduce cardiac reserve, and increase blood pressure. Reduce loss of strength of valvular and respiratory muscles, reduction of cilia and cough 80 81 reflex, among others, can decrease pulse rate during exercise, reduce cardiac 82 reserve, increase blood pressure, decrease gas exchange surface area and 83 increase the probability of heart failure, arrhythmias, other cardiovascular diseases, infections or respiratory diseases in old age.(10-12) Also, these changes may 84 significantly affect functional independence in the aforementioned daily life 85 activities.(7) 86

87

Therefore, aerobic fitness is one of the most recommended strategies to maintain or improve functional fitness in this population.(13,14) Leirós et al., for example, demonstrated that aerobic training for the elderly markedly improved functional fitness such as strength and flexibility of upper and lower limbs, arm strength, and weight loss and reduced BMI.(15) Similarly, Ribeiro et al. found that water-based aerobic training showed positive findings in functionality, as well as in some aspects related to quality of life in women over 65 years of age.(16)

95

Great technological advances have allowed for an improvement in the effects and 96 quality of health care, diagnosis, treatment, and intervention strategies.(17,18) For 97 98 functional rehabilitation in the elderly, the incorporation of high technologies for functional fitness training, as virtual reality, has brought a lot of benefits. Performing 99 activities in virtual environments, that resemble the real ones, and the visual and 100 auditory feedback provided by these tools, increase individuals' motivation to 101 102 exercise.(19-21) According to the Ecological Model of Physical Activity, it has been 103 established that, beyond the influence of biological factors such as fitness level, health status, or body composition, there are psychological and environmental 104 factors that influence and enhance the physiological effects of exercise.(22-24) 105 106

Although some benefits of conventional aerobic training and some advantages of 107 virtual reality are already known, few studies have been conducted on the effects of 108 this type of intervention on the functional fitness of older people, especially those 109 110 with stable or healthy conditions. Van der Kolk et al., for example, evaluated the effectiveness of home and remote training in people between 30 and 75 years of 111 112 age with Parkinson's Disease, which included the use of serious games (exergames) through Virtual Reality software. As results, the authors found improvements in the 113 114 motor status of the participants in the experimental group, in contrast to the control group.<sup>(25)</sup> Similarly, Karssemeijer et al. evaluated the efficacy of training with 115 exergames and conventional aerobic training in frail older people with dementia. 116 There, it was found that the intervention with these serious games, compared to the 117

people in the control group, yielded positive results in reducing the levels of fragility in the participants of the experimental group.<sup>(26)</sup>

120

121 Thus, the objective of the present study was to analytically and systematically review and integrate the available evidence of the effects of virtual reality-based aerobic 122 123 endurance training on functional fitness of healthy older adults. It is expected that the collection of information recorded in this research will serve as a point of 124 reference for future studies in gerontological physiotherapy, especially to promote 125 the implementation of technological devices in favor of the improvement of 126 conventional interventions, as well as functionality, quality of life, and social 127 128 participation in old age. This research aims to respond to these realities such as 129 digital evolution, global demographic aging and stereotypes associated with the inability of older people regarding the use of technologies (1,27,28) by encouraging the 130 transition from traditional schemes of functional rehabilitation in old age toward 131 132 schemes of higher quality and demystifying existing social stigmas regarding aging, old age, and the use of technological tools. 133

135

134

## 136 Material and Methods

#### 137 Type of Study

This systematic review of Randomized Controlled Trials (RCTs) was conducted on 138 the effects of aerobic resistance training through virtual reality on the functional 139 physical condition of healthy older people. The PICO strategy was used to guide the 140 formulation of the research question, where P (patient or target population) = Healthy 141 Older People; I (intervention) = Aerobic Endurance Training through Virtual Reality, 142 143 either exclusively or combined with the training of other physical capacities; C (comparison or control) = Conventional Aerobic Endurance Training or No 144 145 Intervention; OR (outcomes) = Aerobic Endurance (primary outcome measure), Muscular Strength, Flexibility and Balance (secondary outcome measures). 146 147 Subsequently, the following research question established: What are the effects of aerobic endurance training through virtual reality on the functional physical condition 148 of healthy older adults? 149

150

#### **Search Strategy**

Searches were conducted in PubMed, Science Direct, Scopus, PEDro, Web of Science, Lilacs, Scielo, Dialnet, and IEEE Xplore databases. The search was executed up to the month of May 2021 and search equations were applied that combined the following MeSH terms to identify relevant studies: Aged, Virtual Reality, Aerobic Exercise, Physical Fitness. Likewise, related terms such as Elderly,

Virtual Reality Exposure Therapy, Aerobic Exercises, Aerobic Training were used. 157 158 For databases such as Lilacs and Dialnet, searches were also carried out with equations in the Spanish language, using DeCS terms such as Virtual Reality, 159 160 Aerobic Training, Functional Physical Performance, and Elderly. All terms described were combined with the Boolean operators "AND" and "OR" to perform multiple 161 combinations and generate several search equations. Finally, the references of 162 some scientific articles were reviewed to identify if there were relevant studies for 163 the present research. 164

165

## 166 Study Inclusion and Exclusion Criteria

The study selection comprised RCTs in any language, of healthy or with any controlled chronic health condition people of 60 years or older and that were conducted during the last 20 years (2001-2021). Other types of studies were excluded, as well as articles of people with neurological, psychiatric, or mental health conditions within their target population.

172

#### 173 **Procedures**

#### 174 Study Selection

Searches mentioned above in databases were carried out by one researcher, using the established search equations. First, articles were reviewed according to their titles and abstracts; then, the full text analysis of the articles that met the inclusion and exclusion criteria of this research was carried out.

179

#### 180 Extraction and Management Data

The required information was extracted by a researcher. To register the articles of 181 interest, tables were created in the Review Manager Software (Version 5.4.1)<sup>(29)</sup> that 182 183 included data such as the name of the study, authors, year of publication, methods (type of study, method of intervention allocation, groups, loss to follow-up), 184 participants (location, time frame of the study or intervention, inclusion and exclusion 185 criteria, sociodemographic characteristics of the population), 186 prescription parameters of the interventions of the control groups and experimental (exercise 187 type/mode, frequency, duration, intensity), and results. 188

189

## Assessment of the Bias Risk and Methodological Quality of theArticles Included

Evaluation of bias and methodological quality were performed following the parameters proposed by the Cochrane Manual of Systematic Reviews of Interventions and the PEDro Scale.<sup>(30,31)</sup> First, selection, performance, detection, attrition, and reporting biases were considered; this in order to determine,

respectively, the systematic differences between: 1) the characteristics of the comparison groups at the beginning of the study; 2) experimental and control groups for the intervention of interest; 3) the way in which the results between the experimental group and the control group were determined; 4) groups regarding study dropouts; and 5) the findings of the study, both presented and not presented. Similarly, other biases associated with problems that were not considered in the previous types of biases were taken into account.<sup>(30)</sup>

203

Based on the biases described above, each type of bias in the included studies was assessed, classifying each as low bias, high bias, or unclear bias<sup>(30)</sup> Second, two researchers independently evaluated the methodological quality of the studies included through 11 items of the PEDro Scale, which presented dichotomous options as alternatives response (If: 1 point. No: 0 points) These items were<sup>(31)</sup>:

- 209
- 210 **1.** The selection criteria were specified
- 211 2. Subjects were randomly assigned to groups (in a crossover study, subjects were
   212 randomly distributed as they received treatments).
- **3.** It was a blinded allocation
- 4. The groups were similar at baseline in relation to the most important prognosticindicators.
- **5.** All individuals were blinded for treatment.
- **6.** All therapists were blinded for treatment administration.
- **7.** All evaluators were blinded for measuring at least one key outcome.
- 8. Measures of at least one of the key outcomes were obtained from more than 85%
  of the subjects who were initially assigned to the groups.
- 9. Results were presented for all subjects who received treatment or were assigned
   to the control group; on the contrary case, data for at least one key outcome were
   analyzed on an "intention-to-treat" basis.
- 10. Results of statistical comparisons between groups were reported for at least onekey outcome.
- **11.** This study shows point and variability measures for at least one key outcome.
- 227
- Finally, these evaluations were socialized together to reach a consensus and, in cases of disagreements, these were discussed and resolved with a third evaluator.
- 230 Similarly, the Cochrane's Review Manager (Version 5.4.1) was used for the creation
- of the summary bias analysis.(25)
- 232
- 233
- **Results:**
- 235 Study Selection

A total of 241 articles from databases were selected. Then, 74 duplicate articles were removed, for a total of 167 screening articles. Out of the 167, 164 were excluded based on title, abstract and inclusion and exclusion criteria, resulting in a final number of three articles for full-text review and qualitative assessment. The details of the study selection are depicted in the PRISMA flow chart (Fig. 1)

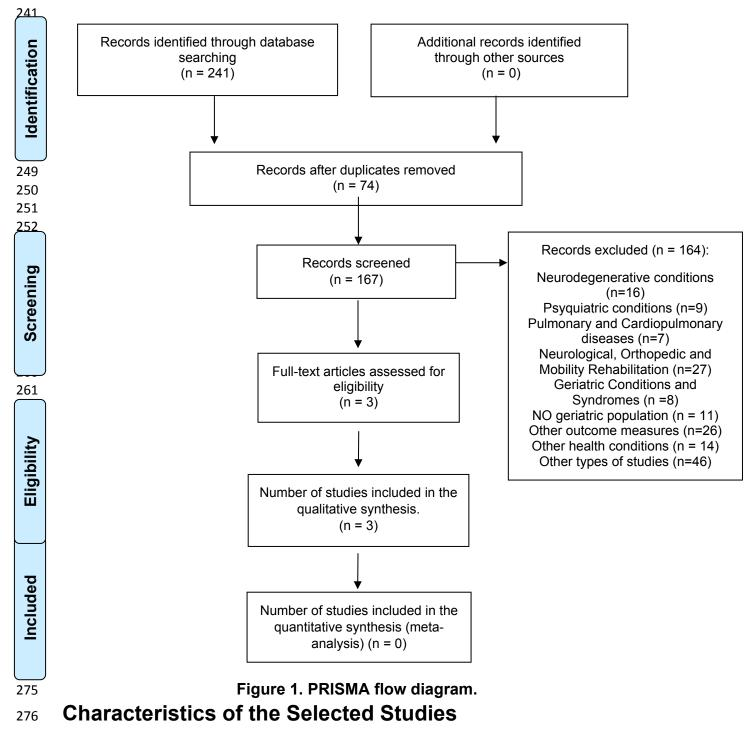


Table 1 shows the characteristics of selected studies. This systematic review 277 278 comprised randomized controlled trials that measure the effects of aerobic endurance training through the use of virtual reality on the functional fitness in the 279 280 healthy elderly in comparison with traditional training or absence of therapeutic 281 intervention. Two of the studies made exclusive use of virtual reality and one of 282 augmented reality to intervene with the experimental group; although, none of them intervened with the control group through the use of conventional therapies or 283 exercises. Similarly, none of the selected studies involved a unique intervention for 284 285 aerobic capacity in the target populations. Most of the studies were conducted on the Asian continent and their samples included a larger number of women than men. 286

287

#### **Analysis and Synthesis of Results**

Due to the diversity of the selected studies in terms of sample size, intervention procedure, and outcome measures, performing a quantitative analysis (metaanalysis) was not possible. However, a qualitative analysis showed positive results regarding the effects of aerobic training through the use of virtual reality on the functional fitness of the healthy elderly.

294

Regarding aerobic endurance, only one of the studies showed statistically significant improvements, after an augmented reality intervention, in the two-minute walk test of the Senior Fitness Test for the experimental group (p=0.020).(26) However, for the other activities that make up functional fitness, this study also showed positive findings in muscle function (p=0.003) and lower limb muscle strength (p=0.033), as well as in agility and dynamic balance (p=0.032) of the intervention group.(26)

301

Similarly, another selected study exhibited a statistically significant improvement in 302 upper limb strength, agility and dynamic balance for the experimental group after the 303 304 virtual reality intervention (p<0.05).(27) Also, the third selected showed significant 305 improvements in the gait speed test (p<0.05) and in the test of getting up and sitting in a chair (p<0.05), after the intervention of the experimental group by using virtual 306 307 environments.<sup>(34)</sup> With respect to this last study, although the walking speed and the sitting and standing up from a chair test are specific tasks, these require functional 308 fitness such as muscular strength, mainly in the lower limbs, aerobic capacity and 309 static and dynamic balance.(28,29) 310

Author/s	Participants (EG) – (CG)	Mean age (years)	Country	EG Intervention (System Used, Type and form of intervention, Intensity, Frequency, Duration)	CG Intervention	Outcome measures
Barsasella et al., 2021	EG = 29 (4 male and 25 female) CG = 31 (10 male and 21 female)	70 – 74*	Taiwan	<ul> <li>System: HTC Vive</li> <li>High-intensity movement: engaging in some sport (Apps: Sparc, Final Soccer VR);</li> <li>Low-intensity movement: climbing Mount Everest (Everest VR), moving with super human abilities (To the Top), walking around in nature (Found), or exploring a place (Google Earth)</li> <li>Very-low-intensity movement: acting like a magician (Waltz of the Wizard) and exploring the body cells (Body VR).</li> <li>15 min, 2 times per week, 6 weeks</li> </ul>	Daily Routine	Health-Related Quality of Life (The EQ-5D-3L questionnaire) Happiness (Mini version of the Chinese Happiness Inventory) Functional Fitness (Functional Fitness Tests by Rikli and Jones)
Sagwan & Jiyoun, 2020	EG = 13 (Female) CG = 14 (Female)	72,74 ± 3,64	Korea	System: UINCARE-HEALTH TM •Warm Up: Stretching, 7–9 RPE /5 min Workout • Upper Body Resistance Exercise (9 -11 RPE/ 5 min): Shoulder Abduction 180°, Shoulder Flexion 180°, Shoulder External Rotation A 90°, Trunk, Lateral Bending 35°, Trunk Flexion 80° • Lower Body Resistance Exercise (9 -11 RPE/ 5 min): Hip Abduction 45°, Hip Flexion 90°, Knee Flexion 90°, Sitting Knee Extension 0° •Aerobic Exercise (11-13 RPE/ 5 min): Walking in place, forward, sideways, backward; Heel raises, Knee lifts, Leg curls, Front lunges	Daily Routine	Muscle Mass and Muscle Function (Standing Height: Stadiometer Body Mass, Lean Muscle Mass and Appendicular Skeletal Muscle Mass: - Bioelectrical Impedance Analysis - Skeletal Muscle Index: ASM/height <sup>2</sup> Gait Speed and Hand Grip Strength: Walk a 6m and Hand Dynamometer) Physical Performance (Senior Fitness Test)

				•Flexibility Exercise (9-11 RPE/ 5 min): Neck, Trunk, Whole Body		Exercise Self-Efficacy (Exercise Self-Efficacy Scale)
				•Cool-Down (7-9 RPE/ 5 min): Upper Body Stretching, Lower Body Stretching		
				30 min, 5 times per week, 12 weeks		
						Feasibility and Acceptability (A quality of movements' total
				System: Jintronix Technology		average score > 80%: algorithms
Valiani et al., 2017	EG = 12 (10 Female and 2 Male)	80,5 ± 4,2	United States of America	<ul> <li>•Aerobic Exercises: walking in place, sideway walking, arm circles, two side Steps with arm forward, toe pointed with arms up and marching in place with Arms.</li> <li>•Resistance and Strength Exercises: lateral weight shift and squatting, Controlled movements with right and left arm, bilateral coordination and foot eye Coordination with leg flexion.</li> <li>•Balance Exercises: walking forward and backward, walking left and right, Trunk flexion and stepping. 30 min, 2 times per week, 8 sessions</li> </ul>	Does not apply	An appreciation total average score > 80% or > 2.4 points: 9-iter feasibility questionnaire
						An average total time in performing the exercises > 80% of expected exercise time or > 192 min out of 240 min: calculated automaticall by the Jintronix Software.
						A difficulty total average score 40% or < 1.2 points: 9-item feasibility and acceptability questionnaire)
						Physical Performance (Short Physical Performance Battery test)
						Physical Activity Levels (Rapion Assessment of Physical Activity questionnaire)


\* Age in this study was taken as a categorical variable.

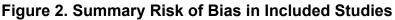
Table 1. Characteristics of the Selected Studies

### 312 Risk of Bias in Included Studies

The summary on the risk of bias assessment is in Figure 2. One of the studies was judged to have an unclear risk of selection bias since, although an experimental group was established, detailed information on the sequence generation process and concealment is not provided.(30) Additionally, an unclear risk of performance bias was determined in the same study as information on blinding of participants and personnel was insufficient.(30)

Regarding detection bias, all included studies were rated at unclear risk, since none of them addressed the results about blinding of assessors to their research findings.(26,27,30) However, all studies were judged to be at low risk of attrition and reporting bias as missing outcome data were not presented and the protocol and results for each study were explicitly stated.(26,27,30) Finally, in relation to other types of bias, two studies were considered high risk since the method of assigning the experimental group was not specified in any of them(30) and the type of study was not described in the methodology of the remaining one.(26) 





#### 352 **Discussion**

This systematic review investigated the effects of aerobic endurance training through virtual reality on the functional physical condition of healthy older people based on the findings of three RCTs. The results suggest that the interventions, although they were not exclusively aerobic, have a positive influence on physical capacities such as aerobic endurance, muscular strength, agility and dynamic balance in people aged 60 or 65 and older.

359

First, although few studies were included, the findings of this review are consistent 360 361 with the results of certain research available within the scientific evidence. The positive findings of the Barsasella study regarding aerobic capacity(27) are consistent 362 with the results of another investigation, which found that its experimental group, 363 after the implementation of an exercise program with virtual reality, reached 364 365 maximum heart rate and metabolic cost in a shorter period of time and significantly. This is attributed, according to this research, to the fact that immersion experiences, 366 simulated environments, life-like experiences and visual feedback could possibly 367 368 make it easier for participants to tolerate higher intensities of exercise and perceive 369 less sensation of actual physical discomfort.(31)

370

Similarly, some of the findings of the study by Valiani et al., as well as the study(30) 371 by Barsasella,(27) coincide with the results of other studies,(32,33) in which 372 improvements in capacities such as aerobic endurance, appendicular muscle 373 strength, flexibility, and dynamic balance were also found after interventions with 374 reality virtual. The results of these investigations, according to their authors, were 375 probably presented thanks to the level of attraction and security generated by virtual 376 377 environments, since these can facilitate adherence to exercise and continuity in its 378 execution by the target populations.(32,33)

379

380 Secondly, from the perspective offered by the Ecological Model of Physical Activity, one may also think that the findings of the studies included in this review are due to 381 the benefits offered by virtual reality. In this sense, it is likely that extrinsic factors 382 such as feedback, the ecological tasks provided to the user and the simulation of 383 real environments offered by this type of technology, stimulate a series of 384 385 psychological factors such as motivation, pleasure, fun, revitalization, and a sense of tranquility, achieving that the physiological effects of the types of exercises (which 386 are purely biological factors), are enhanced and produce more significant 387 388 improvements in the functional physical condition of the elderly than conventional 389 training programs.(23,31,33,34) Moreover, extrinsic and psychological factors that are stimulated by the use of technologies such as virtual reality can provide multiple 390 ways to perform activities and facilitate the adherence and establishment of exercise 391

as a habit in this population. These advantages, in the end, are often more difficult
 to achieve or realize when working in the traditional way.(33)

394

395 Third, although it was found that the virtual reality interventions employed in the included studies were not designed only for aerobic endurance work, several 396 investigations have shown that this type or mode of exercise is one of the most 397 398 recommended for improving functional status in old age, as well as for treating or 399 managing chronic conditions(35-39); this is because increased tissue oxygen, increased stroke volume, improvements in perfusion, angiogenesis and increased 400 401 blood vessel caliber, reduced blood pressure, and increased gas exchange surface area not only promote the function of the cardiovascular and pulmonary systems in 402 403 the elderly, but also stimulate the synthesis of mitochondria and muscle proteins. 404 improve oxygenation at the cerebral level and stimulate the release of neurotrophic 405 factors.(4,40–42) All of this, ultimately, can translate into an improvement in other physical abilities such as strength, balance and flexibility, as well as cognition. 406 Likewise, in terms of functionality, the maintenance or improvement of functional 407 physical condition can ensure the development of basic, instrumental, and social 408 activities, as well as improve well-being and guality of life during old age.(9) 409

410

Finally, this review has strengths and limitations that should be mentioned. 411 Regarding the former, it is worth noting that in this systematic review an exhaustive 412 413 bibliographic search was carried out in several databases and included studies in all languages, developed over a considerable period of time, to try to collect the most 414 415 scientific information available regarding the effectiveness of aerobic resistance training by means of virtual reality on the functional physical condition of healthy 416 417 elderly people. These aspects give relevance and novelty to this research since most of the studies currently developed in the field of physical therapy, aging and old age 418 have investigated the effects of conventional exercise programs in an older adult 419 420 population with one or more health conditions. However, with respect to the latter, aspects such as the limited evidence available on the topic in question, the absence 421 of a search within the gray literature, the diversity and quality of the included studies, 422 423 the lack of studies that include exclusive aerobic interventions and the small sample 424 sizes of the RCTs reviewed are highlighted.

425 426

## 427 **Conclusions**

The findings of this review indicate that aerobic endurance training via virtual reality can generate positive effects on functional fitness in healthy older adults. These results have important future implications: for clinical practice, this review demonstrates that interventions that are accompanied by technologies such as

virtual reality, whether unimodal or multimodal, can become more beneficial and 432 433 motivational within the functional rehabilitation processes of individuals aged 60 or 65 years and older, while promoting adherence to exercise and primary or secondary 434 435 prevention of prevalent health conditions in old age, which represent enormous health costs. In addition, the use of such tools proves to be an attractive, guality and 436 supportive complement, quite useful for health professionals or for interdisciplinary 437 teams that intervene in this population and that will be confronted with the 438 consequences of population aging and the great advances of the technological era. 439 440

Similarly, for the elderly, the use of these tools can increase levels of motivation and therapeutic adherence, as well as break down social stereotypes related to their inability to use technology. This is ultimately vital to achieve exercise-related physiological adaptations, produce improvements in function and functionality, achieve a transformation of lifestyle behaviors, increase social participation, intergenerational relationships, and improve well-being and health-related quality of life in old age.

448

Finally, as implications for research, the results of this study should be carefully 449 evaluated due to the limitations already described. Therefore, it is recommended to 450 451 increase the generation of knowledge on these topics through experimental studies, 452 which have greater methodological rigor, reduce the risk of bias and allow the 453 generalization of results and recommendations to the population in general. It also 454 reiterates the need to increase research on healthy populations, since prevention strategies during the aging and old age processes are vital for reducing morbidity 455 and mortality rates, the demand for health services, and health costs, among others. 456 Likewise, the review of the theoretical models or theories on physical activity and 457 exercise is suggested, as well as using those that are relevant to explanation with 458 459 greater scientific rigor, including the phenomena given in light of the research findings. 460

461 462

### 463 Acknowledgements

The authors would like to express their sincere gratitude to the Universidad 464 Autónoma de Manizales and the Ministry of Science, Technology and Innovation 465 (Minciencias) for the support and funding granted to the research project: "Desarrollo 466 de un Sistema de Realidad Virtual para la Implementación de los protocolos de 467 Equilibrio y Fuerza Muscular y de Estabilidad en Adultos Mayores con y sin 468 Problemas de Estabilidad" (Development of a Virtual Reality System for the 469 Implementation of Balance and Muscle Strength and Stability protocols in Older 470 471 Adults with and without Stability Problems), within which this scientific article arises

within the framework of the call 831 of 2021. Likewise, the authors express their 472 473 gratitude to their research team for their valuable disposition and total admiration for the elderly for being our source of inspiration in our professional endeavors. The 474 475 authors would like to thank the academic and scientific communities working in the field of health, technology and aging, because without their valuable contributions, 476 continually generating new knowledge that can increasingly benefit the elderly 477 population would not be possible. Finally, they thank Alexandra Suaza Restrepo. 478 who works at the translation center at UAM, for translating this final manuscript, and 479 Gregory Wallace Amos for reviewing it. 480

481

#### 482

## 483 Supporting Information

- 484 S1 Table. PRISMA checklist.
- 485
- 486
- 487

## **488 Author Contributions**

- 489 Conceptualization: Daniela Ramírez.
- 490 **Data curation**: Daniela Ramírez.
- 491 Formal analysis: Daniela Ramírez.
- 492 Methodology: Daniela Ramírez.
- 493 Supervision: Julialba Castellanos, Lina María Montealegre, Carolina Márquez,
   494 Santiago Murillo.
- 495 Validation: Julialba Castellanos, Lina María Montealegre, Carolina Márquez,
   496 Santiago Murillo.
- 497 Writing original draft: Daniela Ramírez.
- Writing review & editing: Julialba Castellanos, Lina María Montealegre,
   Carolina Márquez, Santiago Murillo.

#### 500 **References**

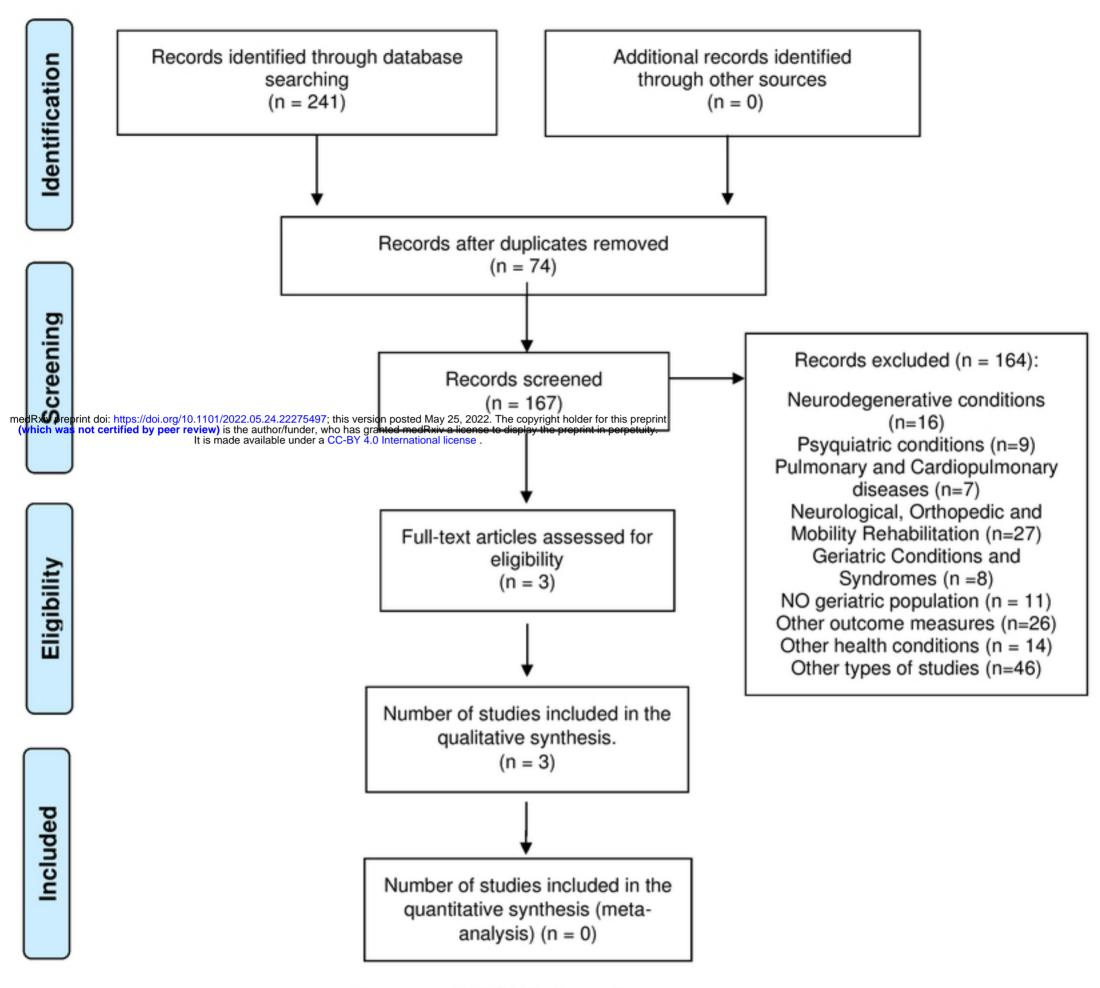
- 5011.McCracken K, Phillips DR. Demographic and Epidemiological Transition.502International Encyclopedia of Geography: People, the Earth, Environment and503Technology. 2017;1–8.
- 5042.World Health Organization. Aging and Health [Internet]. 2021 [cited 2021 Nov 30].505Available from: https://www.who.int/news-room/fact-sheets/detail/ageing-and-health
- 5063.Macia E, Chevé D, Montepare JM. Demographic aging and biopower. Journal of507Aging Studies. 2019;51(April):100820.
- Kozakai R, Nishita Y, Otsuka R, Ando F, Shimokata H. Age-Related Changes in Physical Fitness Among Community-Living Middle-Aged and Older Japanese: A 12-Year Longitudinal Study. Research Quarterly for Exercise and Sport. 2020;91(4):662–75.
- 5. Tomás MT, Galán-Mercant A, Carnero EA, Fernandes B. Functional capacity and levels of physical activity in aging: A 3-year follow-up. Frontiers in Medicine. 2017;4(JAN):1–8.
- 515 6. Fleg JL, Morrell CH, Bos AG, Brant LJ, Talbot LA, Wright JG, et al. Accelerated
  516 longitudinal decline of aerobic capacity in healthy older adults. Circulation.
  517 2005;112(5):674–82.
- 518 7. Fleg JL. Aerobic exercise in the elderly: a key to successful aging. Discov Med. 519 2012;13(70):223–8.
- Alul LAU, Gomez-Campos R, Almonacid-Fierro A, Morales-Mora L, Rojas-Mancilla
   E, Palomo I, et al. Aerobic capacity of chilean adults and elderly: Proposal of
   classification by regional percentiles. Revista Brasileira de Medicina do Esporte.
   2019;25(5):390–4.
- 524 9. Gómez JF, Curcio CL. Salud del anciano. In Manizales: Editorial Universidad de 525 Caldas; 2020.
- Karavidas A, Lazaros G, Tsiachris D, Pyrgakis V. Aging and the Cardiovascular
   System. Hellenic J Cardio. 2010;51:421–7.
- Triposkiadis F, Xanthopoulos A, Butler J. Cardiovascular Aging and Heart Failure:
   JACC Review Topic of the Week. Journal of the American College of Cardiology.
   2019;74(6):804–13.
- 531 12. Sharma G, Goodwin J. Effect of aging on respiratory system physiology and 532 immunology. Clinical interventions in aging. 2006;1(3):253–60.
- Marriott CFS, Petrella AFM, Marriott ECS, Boa Sorte Silva NC, Petrella RJ. HighIntensity Interval Training in Older Adults: a Scoping Review. Sports Medicine Open.
  2021;7(1).
- Hwang C-L, Lim J, Yoo J-K, Kim H-K, Hwang M-H, Handberg EM, et al. Effect of All Extremity High-Intensity Interval Training vs. Moderate-Intensity Continuous Training

- 538on Aerobic Fitness in Middle-Aged and Older Adults with Type 2 Diabetes: A539Randomized Controlled Trial. Exp Gerontol. 2019;116:46–53.
- Leirós-Rodríguez R, Soto-Rodríguez A, Pérez-Ribao I, García-Soidán JL.
  Comparisons of the Health Benefits of Strength Training, Aqua-Fitness, and Aerobic
  Exercise for the Elderly. Rehabilitation Research and Practice. 2018;1–8.
- Ribeiro Silva M, Lima Alberton C, Portella EG, Neves Nunes G, Gomez Martin D,
  Santana Pinto S. Water-based aerobic and combined training in elderly women:
  Effects on functional capacity and quality of life. Experimental Gerontology.
  2018;106(2017):54–60.
- 547 17. Schwartz B. Technology and the future of ophthalmology. Survey of Ophthalmology.
  548 1981;25(6):402–3.
- 54918.Martinez-Martin E, Cazorla M. Rehabilitation technology: Assistance from hospital to550home. Computational Intelligence and Neuroscience. 2019;2019(1).
- 19. Cano de la Cuerda R, Collado Vásquez S. Neurorrehabilitación. Editorial Médica
   Panamericana; 2012.
- 20. Cano de la Cuerda R, Martínez Piédrola RM, Miangolarra JC. Control y aprendizaje
   motor. Editorial Médica Panamericana; 2017.
- 555 21. Ulas K, Semin I. The Biological and Motivational Effects of Aerobic Exercise With 556 Virtual Reality. Research Quarterly for Exercise and Sport. 2021;92(3):321–6.
- Haese, SaHaese, S. D. ', Cardon, G., & Deforche B (2015). E y actividad física. TEEb
  on C and AObesity ra D', Cardon G, Deforche B. Entorno y actividad física. The
  ECOG's eBook on Child and Adolescent Obesity. 2015;
- Moral Moreno L. Teorías y modelos que explican y promueven la práctica de actividad física en niños y adolescentes. Educación y futuro: revista de investigación aplicada y experiencias educativas. 2017;36(36):177–208.
- 24. Corporación Universitaria del Caribe. Enfoques, Teorías y Perspectivas de las
  Ciencias del Deporte y sus Programas Académico. Enfoques, Teorías y Perspectivas
  de las Ciencias del Deporte y sus Programas Académico. Sincelejo: Editorial
  CECAR; 2018. 146.
- 567 25. RevMan | Cochrane Training [Internet]. [cited 2021 Dec 1]. Available from:
   568 https://training.cochrane.org/online-learning/core-software-cochrane 569 reviews/revman
- Jeon S, Kim J. Effects of augmented-reality-based exercise on muscle parameters,
  physical performance, and exercise self-efficacy for older adults. International Journal
  of Environmental Research and Public Health. 2020;17.
- 573 27. Barsasella D, Liu MF, Malwade S, Galvin CJ, Dhar E, Chang CC, et al. Effects of
  574 Virtual Reality Sessions on the Quality of Life, Happiness, and Functional Fitness
  575 among the Older People: A Randomized Controlled Trial from Taiwan. Computer
  576 Methods and Programs in Biomedicine. 2021;200.

- 577 28. Rybertt C, Cuevas S, Winkler X, Lavados P, Martínez S. Parámetros funcionales y
  578 su relación con la velocidad de marcha en adultos mayores chilenos residentes en la
  579 comunidad. Biomédica. 2015;35(212–8).
- 29. Río X, Guerra-Balic M, González-Pérez A, Larrinaga-Undabarrena A, Coca A.
  Valores de referencia del SPPB en personas mayores de 60 a nos en el País Vasco.
  Atencion Primaria. 2021;53(8).
- Valiani V, Lauzé M, Martel D, Pahor M, Manini T, Anton S, et al. A New Adaptive
  Home-Based Exercise Technology Among Older Adults Living in Nursing Home: a
  Pilot Study on Feasibility, Acceptability and Physical Performance. J Nutr Health
  Aging. 2017;21(7):819–24.
- 587 31. Chuang TY, Sung WH, Chang HA, Wang RY. Effect of a virtual reality-enhanced
  588 exercise protocol after coronary artery bypass grafting. Physical Therapy.
  589 2006;86(10):1369–77.
- Rutkowski S, Rutkowska A, Kiper P, Jastrzebski D, Racheniuk H, Turolla A, et al.
  Virtual reality rehabilitation in patients with chronic obstructive pulmonary disease: A
  randomized controlled trial. International Journal of COPD. 2020;15:117–24.
- Jo G, Rossow-Kimball B, Park G, Lee Y. Effects of virtual reality exercise for Korean adults with schizophrenia in a closed ward. Journal of Exercise Rehabilitation. 2018;14(1):39–48.
- 596 34. Lee CC, Hsiao KL, Chen CC. Exploring the Benefit and Sacrifice Factors of Virtual 597 Reality Gameplay. Frontiers in Psychology. 2020;11(March):1–8.
- 598 35. Ávila-Funes JA, García-Mayo EJ. Beneficios de la práctica del ejercicio en los 599 ancianos. Gaceta Medica de Mexico. 2004;140(4):431–6.
- 36. Vidarte JA, Quintero MV, Herazo-Beltrán Y. Efectos Del Ejercicio Físico En La
  Condición Física Funcional Y La Estabilidad En Adultos Mayores. Hacia la Promoción
  de la Salud. 2012;17(2):79–90.
- 37. Bakken RC, Carey JR, Di Fabio RP, Erlandson TJ, Hake JL, Intihar TW. Effect of
  aerobic exercise on tracking performance in elderly people: A pilot study. Physical
  Therapy. 2001;81(12):1870–9.
- Short KR, Vittone JL, Bigelow ML, Proctor DN, Nair KS. Age and aerobic exercise
  training effects on whole body and muscle protein metabolism. American Journal of
  Physiology Endocrinology and Metabolism. 2004;286(1 49-1):92–101.
- 39. Varela-Gutiérrez JP, Rojas-Quirós J. Efectos De Un Programa De Ejercicio De
  Fuerza Y Resistencia Aeróbica En Un Adulto Mayor Pluripatológico: Estudio De
  Caso. Revista digital: Actividad Física y Deporte. 2021;7(2).
- 40. Patel H, Alkhawam H, Madanieh R, Shah N, Kosmas CE, Vittorio TJ. Aerobic vs
  anaerobic exercise training effects on the cardiovascular system. World Journal of
  Cardiology. 2017;9(2):134.

- Ferguson-Stegall L, McCleave E, Ding Z, Doerner PG, Liu Y, Wang B, et al. Aerobic
  exercise training adaptations are increased by postexercise carbohydrate-protein
  supplementation. Journal of Nutrition and Metabolism. 2011;2011.
- 42. Mendez Colmenares A, Voss MW, Fanning J, Salerno EA, Gothe NP, Thomas ML,
  et al. White matter plasticity in healthy older adults: The effects of aerobic exercise.
  NeuroImage. 2021;239(February):118305.

621



## Figure 1. PRISMA flow diagram.

# Figure 1




Figure 2. Summary Risk of Bias in Included Studies.

